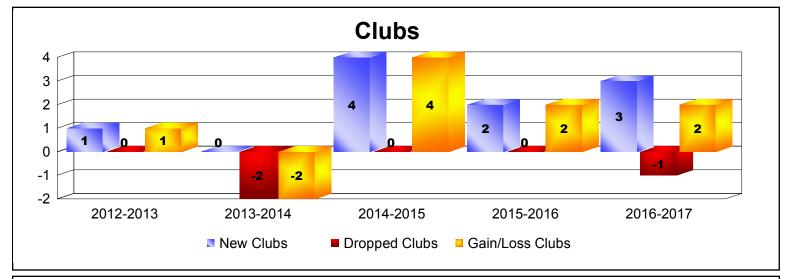
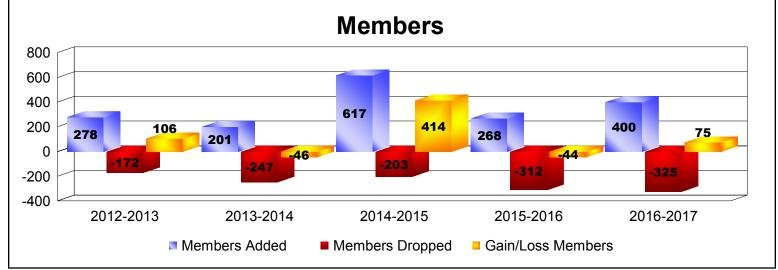
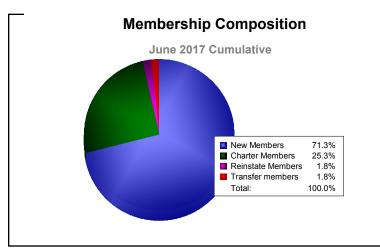
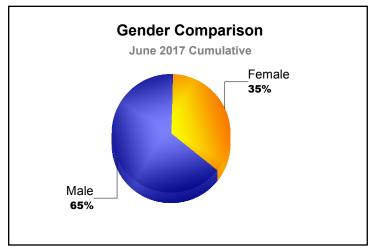
Year	New Clubs	Dropped Clubs	Gain/ Loss Clubs	New Members	Charter Members	Reinstate Members	Transfer Members	Total Member Added	Total Members Dropped	Gain/ Loss Members
2012-2013	1	0	1	240	20	7	11	278	-172	106
2013-2014	0	-2	-2	152	18	23	8	201	-247	-46
2014-2015	4	0	4	443	150	23	1	617	-203	414
2015-2016	2	0	2	207	51	7	3	268	-312	-44
2016-2017	3	-1	2	285	101	7	7	400	-325	75
Average	2	-1	1	265	68	13	6	353	-252	101





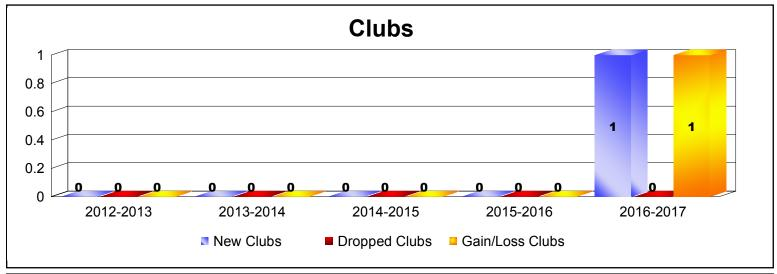


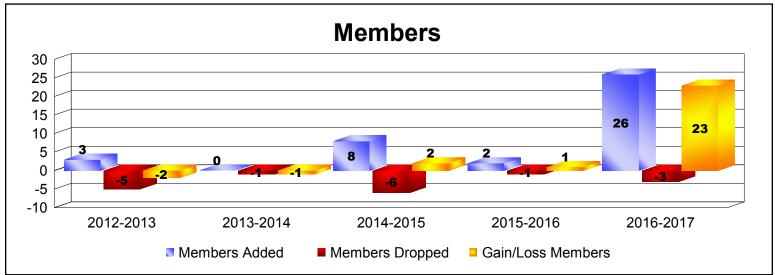


MBR0065 Page 1 of 3 7/21/2017 12:50:10PM

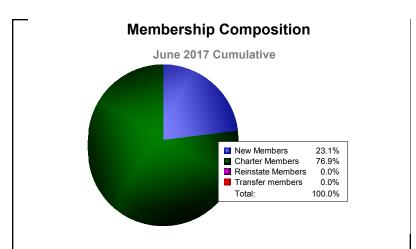
District 308 A2 BRUNEI As of June 2017 Cumulative

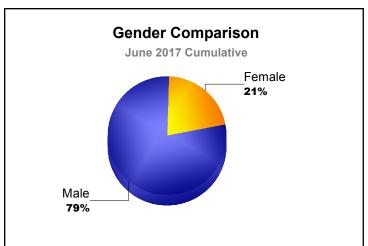
Year	New Clubs	Dropped Clubs	Gain/ Loss Clubs	New Members	Charter Members	Reinstate Members	Transfer Members	Total Member Added	Total Members Dropped	Gain/ Loss Members
2012-2013	0	0	0	2	0	1	0	3	-5	-2
2013-2014	0	0	0	0	0	0	0	0	-1	-1
2014-2015	0	0	0	6	0	2	0	8	-6	2
2015-2016	0	0	0	2	0	0	0	2	-1	1
2016-2017	0	0	0	6	0	0	0	6	-3	3
2016-2017	1	0	1	0	20	0	0	20	0	20
Average	0	0	0	3	3	1	0	7	-3	4





MBR0065 Page 2 of 3 7/21/2017 12:50:10PM





MBR0065 Page 3 of 3 7/21/2017 12:50:10PM